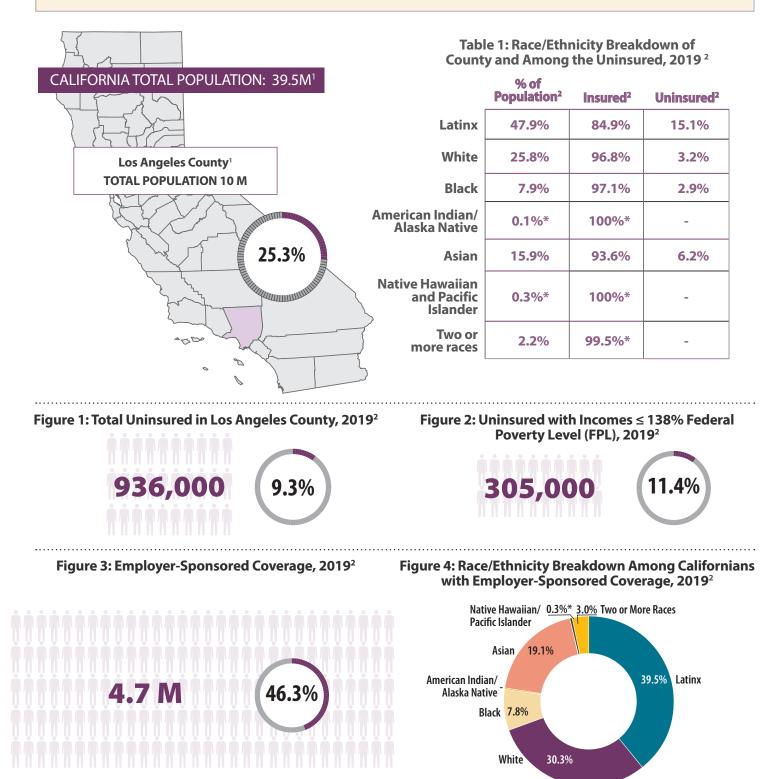
>> Coverage in California at a Glance

Los Angeles County

MAY 2021

Insure the Uninsured Project



* Data for these counties are considered statistically unstable, data is unavailable.

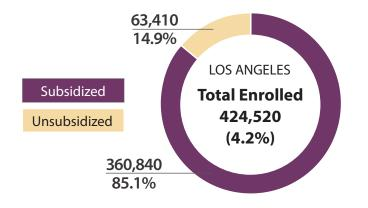
1



COVERED CALIFORNIA

Figure 5: County's Population Enrolled in Covered California, December 2020^{1,3}

Table 2: Covered California Enrollmentby FPL, December 20203

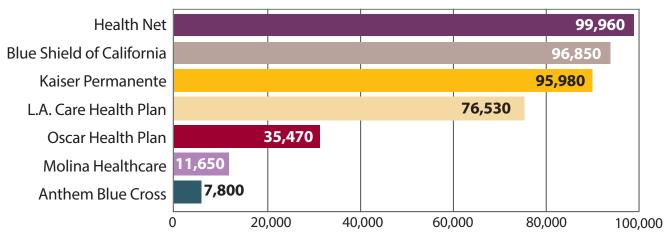


Under 138% FPL	4.1%
138% - 400% FPL	83.3%
400%-600% FPL	4.5%
Over 600% FPL	1.8%

Enrollments where the FPL of the member is not known are not included here.



Figure 7: Covered California Enrollment by Health Plan, December 2020³



Valley Health Plan has 10 members not visible on chart.

Covered California's privacy policy rounds all figures to the nearest 10, as a result, grand totals shown may be slightly different from the totals in the individual plan data.





MEDI-CAL

Figure 8: Medi-Cal Enrollment and Percent of County's Population, February 2021^{4, 5, 6}

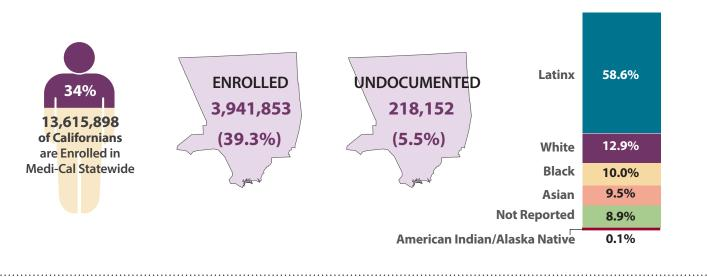
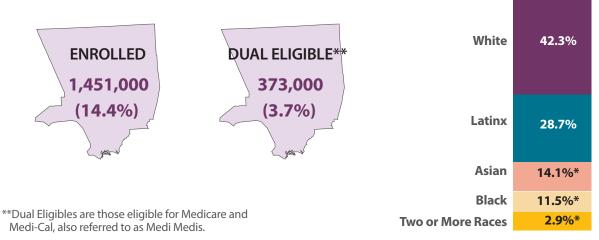


Table 3: Medi-Cal Enrollment by Managed Care Plan and Fee-for-Service (FFS), February 2021⁶

	Los Angeles	
Enrollment by Managed Care Plan ⁸	L.A. CARE Health Plan	Health Net
	2,221,395	977,470
Total Managed Care Enrollment	3,198,865	
Fee-for-Service Enrollment	742,988	

MEDICARE

Figure 9: Medicare Enrollment and Percent of County's Population, December 2020⁷



Data was not available for the American Indian/Alaska Native or Native Hawaiian/Pacific Islander populations.



* Data for these counties are considered statistically unstable, data is unavailable.



NOTES

All decimals rounded to nearest tenth.

- 1. United States Census Bureau, 2019 ACS 1 Year Demographic and Housing Estimates, Accessed: March 19, 2021.
- 2. UCLA Center for Health Policy Research, 2019 California Health Interview Survey, Public Use File, Accessed: March 19, 2021.
- Covered California, December 2020, <u>Active Member Profile</u>, Accessed: April 7, 2021. Department of Health Care Services, <u>Medi-Cal Certified Eligibles Data</u> <u>Table by County</u>, February 2021, Accessed: March 19, 2021.
- 4. Department of Health Care Services, Medi-Cal Certified Eligibles Data Table by County and Aid Code Group, February 2021, Accessed: March 19, 2021.
- s. Department of Health Care Services, Medi-Cal Certified Eligibles Data Table Race/Ethnicity and Age, February 2021, Accessed: March 19, 2021.
- 6. Department of Health Care Services, Medi-Cal Managed Care Enrollment Report, February 2021, Accessed: March 19, 2021.
- z. UCLA Center for Health Policy Research, 2019 California Health Interview Survey, Public Use File, Accessed: March 19, 2021.

About ITUP

ITUP is an independent, nonprofit, health policy institute that has been a central voice in the California health care and health reform landscape for more than two decades. ITUP serves as a trusted expert, grounded in statewide and regional connections with a network of policymakers, health care leaders, and stakeholders. The mission of ITUP is to promote innovative and workable policy solutions that expand health care access and improve the health of all Californians. ITUP is generously supported by the following funders:

- California Community Foundation
- California Health Care Foundation
- The California Endowment
- The California Wellness Foundation



