

# CALIFORNIA TOTAL POPULATION: 39.6M1

**2.7M** (7.0%)

Uninsured, 2018<sup>2</sup>

876,000 (8.7%)

Uninsured Incomes ≤138% FPL<sup>2</sup>

226,000 (2.3%)

**Uninsured Children** 

Under 19 years of Age, 2018<sup>2</sup>

#### % of Population<sup>2</sup> Uninsured<sup>2</sup> Latinx 39.0% 11.9% White 36.9% 3.7% Black 5.7% 3.8% American 0.5% 2.4% Indian Asian 15.4% 6.2% Native Hawaiian 5.0% 0.3% and Pacific Islander Two or more 2.2% 5.7% races

Figure 1. Potential Impact of COVID-19 on Employer-Sponsored Coverage

Employer-Sponsored Coverage, 2018<sup>2</sup>

44.8%			
CALIFORNIA			

Employer-Sponsored Coverage Percent, 2018<sup>2</sup>

42.2%	Latinx
54.0%	White
45.5%	Black
27.8%	American Indian
60.6%	Asian
67.3%	Native Hawaiian and Pacific Islander
61.7%	Two or more races

COVID-19 Impact on 2020 Unemployment Rates<sup>5, 6</sup>

4.3%

**15.1%** 

**Pre-COVID-19 February** 

COVID-19 June

**MEDI-CAL** FAST FACTS

12.5M

Enrollment<sup>3</sup>



State Residents Enrolled in Medi-Cal<sup>3</sup>

10.5 million

Enrolled in Managed Care Plan<sup>4</sup>



Enrolled in Managed Care Plan<sup>4</sup>

# **COVERED CALIFORNIA**

Figure 2. Population Enrolled in Covered California<sup>7</sup>

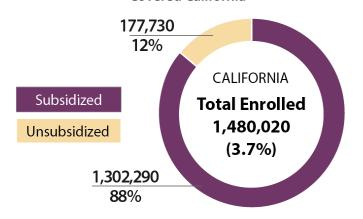


Figure 3. Covered California Enrollment by FPL, March 20207

<138% FPL	2.9%
138-400% FPL	85.2%
400-600% FPL	4.8%
>600% FPL	1.7%

<sup>\*</sup> Enrollments where the FPL of the member is not know are not included here.

Figure 4. Covered California Enrollment by Health Plan, March 2020<sup>7</sup>

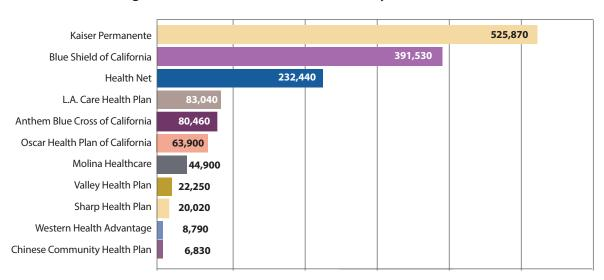
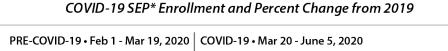


Figure 5. Impact of COVID-19 on Covered California Enrollment8

Covered California Enrollment, 2018<sup>7</sup>

125.3%

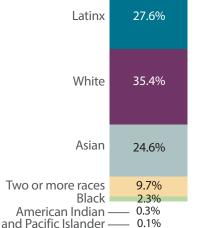




<sup>\*</sup> SEP=Special Enrollment Period

67,580

23.6%





Native Hawaiian and Pacific Islander -

## **MEDI-CAL**

#### Medi-Cal Procurement9, 10

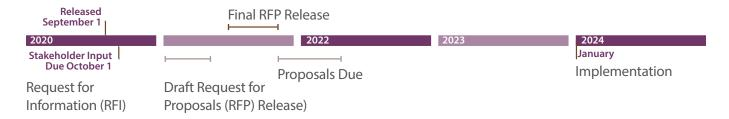
For the first time, the Department of Health Care Services (DHCS) will procure all Medi-Cal Managed Care Plan (MCP) models, with the exception of County Organized Health Systems (COHS). The map below shows the counties undergoing procurement process.



### Why Procurement?

- Update the contract to make systemic changes to Medi-Cal MCPs' business processes and compliance lists to:
  - a. Address health equity;
  - b. Use population health and hot-spotting to incentivize prevention, drive quality, and reduce health disparities;
  - c. Build upon community partnerships from Whole Person Care and Health Homes to make care person-centered and pay for services to address the social determinants of health; and,
- Create an opportunity for new health plans to enter the Medi-Cal Managed Care market.
- 3. Ensure consistency across plan model types.
- 4. Improve compliance and oversight by making technical revisions to the contracts.

Figure 6. MCP Procurement Process and Timeline



### **Ways to Engage**

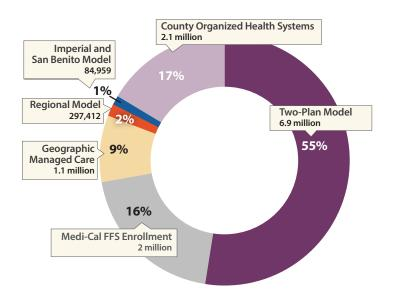
**Draft RFP:** Early 2021, DHCS plans to release a draft RFP that will include the proposed contract language based on DHCS' priorities and stakeholder input through the RFI process. After the release of this draft, stakeholders will have the opportunity to engage with DHCS through:

- 1. Written comment and feedback,
- 2. Webinar with DHCS, to be announced after the draft RFP is released.




# **MEDI-CAL**

Figure 7. Enrollment by Managed Care Model and Fee-for-Service, June 2020<sup>4</sup>



Medi-Cal Enrollment is expected to increase by 2 MILLION ENROLLEES due to the COVID-19 Pandemic.<sup>11</sup>



# **NOTES**

All decimals rounded to nearest tenth.

- United States Census Bureau, <u>2018 ACS Demographic and Housing Estimates</u>, Accessed: August 3, 2020.
- UCLA Center for Health Policy Research, <u>2018 California Health Interview Survey</u>, Public Use File, Accessed: October 30, 2020.
- Department of Health Care Services, <u>March 2020 Medi-Cal Certified Eligibles</u>
   <u>Data Table by County and Aid Code Group</u>, June 2020, Accessed: August 4, 2020.
- Department of Health Care Services, <u>Medi-Cal Managed Care Enrollment</u> <u>Report</u>, June 2020, Accessed October 30, 2020.
- State of California Employment Development Department, <u>February 2020</u> <u>Local Area Profile</u>, Accessed: October 1, 2020.

- State of California Employment Development Department, <u>June 2020 Local</u> <u>Area Profile</u>, Accessed October 1, 2020.
- 7. Covered California, March 2020 Active Member Profile, Accessed: August 3, 2020.
- Covered California, <u>Special Enrollment Data by County</u>, June 12, 2020, Accessed: August 4, 2020.
- Heidorn, Katie. 2020 Northern California State of Reform Virtual Health Policy Conference Presentation, <u>Where is Medi-Cal Reprocurement Heading?</u>, August 18, 2020.
- Department of Health Care Services, <u>Stakeholder Advisory Committee Meeting</u> <u>Presentation</u>, October 28, 2020.
- Department of Finance, May Revision, <u>Health and Human Services</u>, May 14, 2020, Accessed: August 4, 2020.

# **About ITUP**

Insure the Uninsured Project (ITUP) is a Sacramento-based nonprofit health policy institute that for more than two decades has provided expert analysis and facilitated convenings for California policymakers and decisionmakers focused on health reform.

The mission of ITUP is to promote innovative and workable policy solutions that expand health care access and improve the health of Californians, through policy-focused research and broad-based stakeholder engagement.

ITUP is generously supported by the following funders:

- California Community Foundation
- California Health Care Foundation
- The California Endowment
- The California Wellness Foundation



@ITUP



@InsuretheUninsuredProject



@InsuretheUninsuredProject



www.itup.org

