

>> Coverage in California at a Glance

Bay Area Counties

OCTOBER 2020

ALAMEDA, CONTRA COSTA, MARIN, SAN FRANCISCO, SAN MATEO, SANTA CLARA

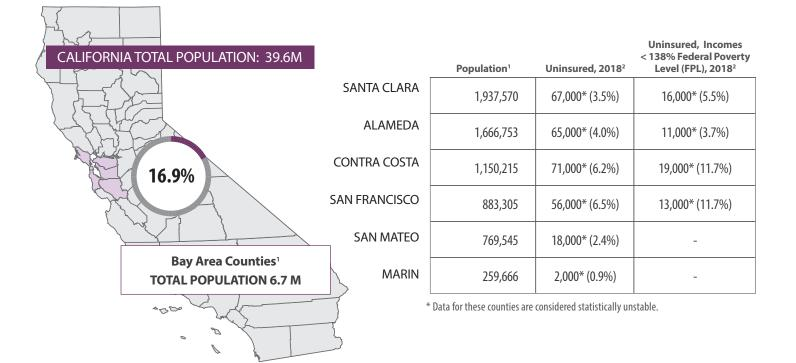
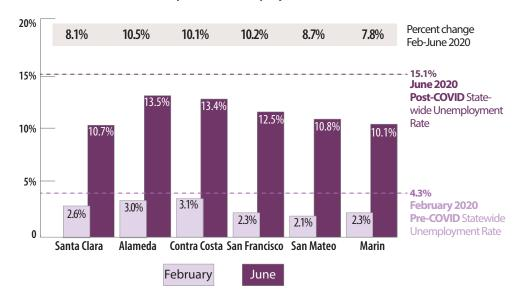


Figure 1. Potential Impact of COVID-19 on Employer-Sponsored Coverage

COVID-19 Impact on Unemployment Rates^{3,4}







COVERED CALIFORNIA

Figure 2. Covered California Enrollment by County, March 2020⁵

Figure 3. Covered California Enrollment by FPL, March 2020⁵

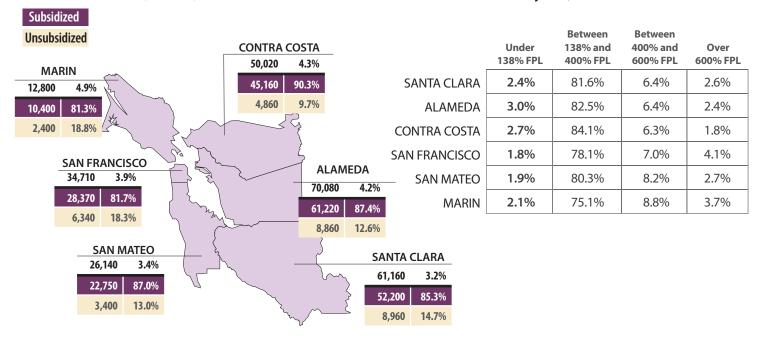
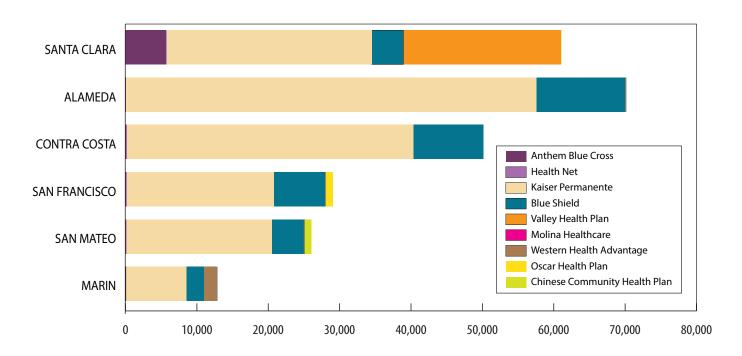


Figure 4. Covered California Enrollment by Health Plan, March 2020⁵







COVERED CALIFORNIA

Figure 5. Impact of COVID-19 on Covered California Enrollment⁶

COVID-19 SEP* Enrollment and Percent Change from 2019

PRE-COVID-19	Feb 1 - M	ar 19, 2020	COVID-19 • Mar 20 - June 5, 2020			
20 %		3,390	SANTA CLARA	7,080		105 %
42 %		3,650	ALAMEDA		8,150	122 %
	24%	2,260	CONTRA COSTA	5,290	↑ 132%	
↑	39%	1,950	SAN FRANSISCO	5,110	175 %	
	37%	1,330	SAN MATEO	3,190	182 %	
	20%	490	MARIN	1,210	142 %	



MEDI-CAL

Figure 6. Medi-Cal Enrollment by Population and Percent of County, March 2020⁷




Figure 7. Medi-Cal Enrollment by Managed Care Model and Fee-for-Service (FFS), March 2020

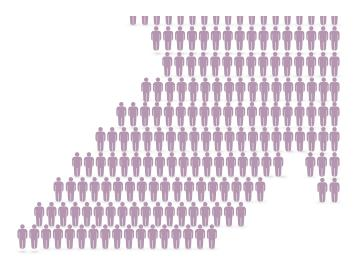
	Santa Clara	Alameda	Contra Costa	San Francisco	San Mateo	Marin
	Anthem Blue Cross	Anthem Blue Cross	Anthem Blue Cross	Anthem Blue Cross	Health Plan of San Mateo	Partnership Health Plan of CA
Enrollment by	68,034	58,496	26,885	18,161	113,400	39,042
Health Plan ^s	Santa Clara Family Health	Alameda Alliance for Health	Contra Costa Health Plan	San Francisco Health Plan		
	253,875	250,619	177,841	129,167		
Fee-for-Service Enrollment ^{7,8}	56,418	84,762	47,914	53,710	21,125	5,290



^{*} SEP=Special Enrollment Period



MEDI-CAL



Medi-Cal Enrollment is expected to increase by 2 MILLION ENROLLEES due to the COVID-19 Pandemic.9

NOTES

All decimals rounded to nearest tenth.

- United States Census Bureau, <u>2018 ACS Demographic and Housing Estimates</u>, Accessed: August 3, 2020.
- UCLA Center for Health Policy Research, <u>2018 California Health Interview Survey</u>, <u>Public Use File</u>, Accessed: August 3, 2020.
- State of California Employment Development Department, <u>Local Area Profile</u>, June 2020.
- State of California Employment Development Department, <u>Local Area Profile</u>, February 2020.
- Covered California, <u>March 2020 Active Member Profile</u>, Accessed: August 3, 2020.

- 6. Covered California, Special Enrollment Data by County, June 12, 2020.
- Department of Health Care Services, <u>March 2020 Medi-Cal Certified Eligibles Data Table by County and Aid Code Group</u>, June 2020, Accessed: August 4, 2020.
- 8. Department of Health Care Services, <u>Medi-Cal Managed Care Enrollment</u> Report, June 2020, Accessed: August 4, 2020.
- Department of Finance, <u>May Revision</u>, <u>Health and Human Services</u>, May 14, 2020.

About ITUP

Insure the Uninsured Project (ITUP) is a Sacramento-based nonprofit health policy institute that for more than two decades has provided expert analysis and facilitated convenings for California policymakers and decisionmakers focused on health reform.

The mission of ITUP is to promote innovative and workable policy solutions that expand health care access and improve the health of Californians, through policy-focused research and broad-based stakeholder engagement.

ITUP is generously supported by the following funders:

- California Community Foundation
- California Health Care Foundation
- Kaiser Permanente
- The California Endowment
- The California Wellness Foundation



@ITUP



@InsuretheUninsuredProject



@Insure the Uninsure d Project



www.itup.org

